# **I Series Tri-proof Light**

TPI-018/036/050-AH-30K/40K/60K-DYYY



Available colors





































# **Description**

• This product adopts high-efficiency LED light source, arc frosted lampshade, soft light, large angle of light; simple appearance, waterproof and dustproof grade up to IP65; the main material used is imported material PC, which can ensure the safe, reliable and stable operation of the product in various environments.

Date-1010,20-V1.0



#### **Features**

- The lampshade and the lamp board are integrated, open the lamp body can be wiring, it is easy to instal
- Tridonic power supply
- Color temperature and power tunable
- The appearance is simple, round and beautiful
- Arc-shaped light-emitting cover, uniform light emission, large angle

We bring innovation and give inspiration

- There are plug-in terminals on the power, the mains can be directly connected to the power supply
- The without dimming, DALI dimming, microwave sensor, emergency functions (except 0.6) is optional
- 100LM/W,150LM/W Optional, Higher light efficiency can be customized
- IK grade: IK08
- Anti-corrosion grade: W

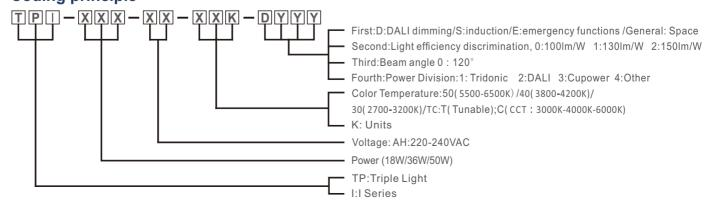
### **Technical Parameters**

Model	ССТ	Lumen (±10%)	LEDs type CRI	Power(W) (±10%)	Voltage Frequency(V)	PF
TPI-018-AH-60K-D0YY	5500-6500K	1850				
TPI-018-AH-40K-D0YY	3800-4200K	1870	SMD2835 Ra≥80	18	AH:220-240VAC 50/60Hz 0.12A	≥0.9
TPI-018-AH-30K-D0YY	2700-3200K	1670	. 10-00		00,001.12 0.12,1	
TPI-036-AH-60K-D0YY	5500-6500K	3870				
TPI-036-AH-40K-D0YY	3800-4200K	4000	SMD2835 Ra≥80	36	AH:220-240VAC 50/60Hz 0.25A	≥0.9
TPI-036-AH-30K-D0YY	2700-3200K	3490	110=00		00/00112 0.20/1	
TPI-050-AH-60K-D0YY	5500-6500K	5300				
TPI-050-AH-40K-D0YY	3800-4200K	5550	SMD2835 Ra≥80	50	AH:220-240VAC 50/60Hz 0.3A	≥0.9
TPI-050-AH-30K-D0YY	2700-3200K	5070	Na≥00		00/0011Z 0.0A	
TPI-018-AH-60K-D1YY	5500-6500K	2440				
TPI-018-AH-40K-D1YY	3800-4200K	2500	SMD2835 Ra≥80	18	AH:220-240VAC 50/60Hz 0.12A	≥0.9
TPI-018-AH-30K-D1YY	2700-3200K	2360	14200		33,00112 0.12A	
TPI-036-AH-60K-D1YY	5500-6500K	4780				
TPI-036-AH-40K-D1YY	3800-4200K	4820	SMD2835 Ra≥80	36	AH:220-240VAC 50/60Hz 0.25A	≥0.9
TPI-036-AH-30K-D1YY	2700-3200K	4600	110-00		00/00112 0.20/1	
TPI-050-AH-60K-D1YY	5500-6500K	6320				
TPI-050-AH-40K-D1YY	3800-4200K	6560	SMD2835 Ra≥80	50	AH:220-240VAC 50/60Hz 0.3A	≥0.9
TPI-050-AH-30K-D1YY	2700-3200K	6180	144200		00/00112 0.0A	

#### Remark:

- 1.Suitable for humid environment Indoor mild anti-corrosion design Can not be used outdoors;
- 2. The above are conventional light effect and high light efficiency data;
- 3. Working environment temperature of products with emergency function: 0°C-40°C;

#### **Coding principle**





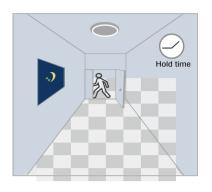
# **Sensing series introduction**



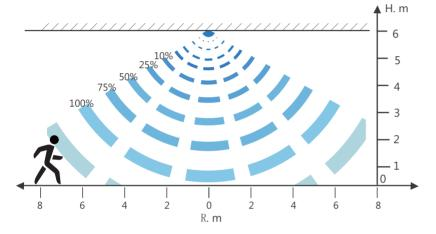
With sufficient daylight, even when motion detected, light remains OFF.



With insufficient daylight, when motion detected, light ON.



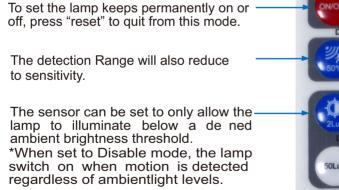
After the last detection and the present hold time elapsed, light OFF.




Standby power	<0.5W		
Microwave frequency	5.8GHz 75MHz		
Microwave power	<1mW		
Mounting height	Max.6m		
Detection range	Max.14m		

# Remote controller introduction

All control parameters are set via a remote controller.the remote controller need to be bought separately. Model of remote controller:HD02R.



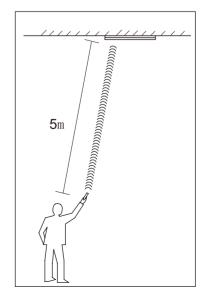
Refers to the time period the lamp remains at 100% illumination after no motion detected.



All the setting will be just initial: Detection range: 100%

Daylight sensor: Disable

Hold time: 5S





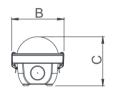
# **Application**

 It can be widely used in warehouses, workshops, subway stations, shopping malls, flyovers, classrooms, etc.



## **Dimensions(Unit: mm/inch)**

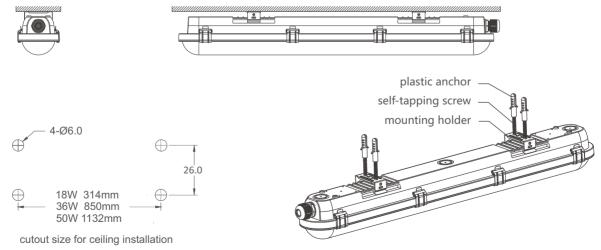




Identification	18W	36W	50W
Α	600mm,23.62"	1200mm,47.25"	1500mm,59.05"
В	79.5mm,3.13"	79.5mm,3.13"	79.5mm,3.13"
С	74.5mm,2.93"	74.5mm,2.93"	74.5mm,2.93"

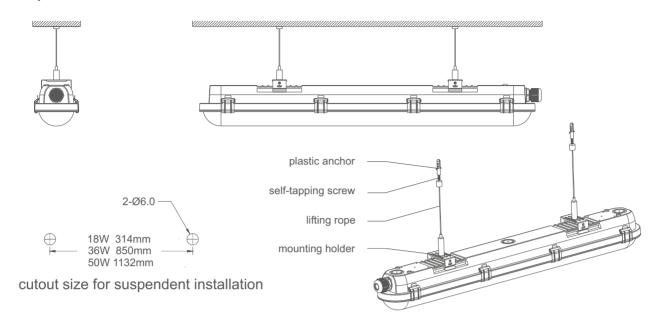
# **Installation Drawing**

#### **Ceiling Installation**



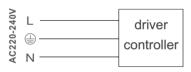
Note: conventional products are not equipped with plastic anchor and self-tapping screw.

#### **Suspendent Installation**

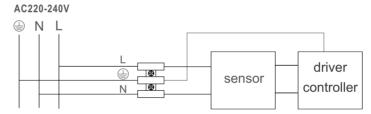


#### Connection diagram:

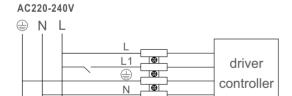




#### induction



#### emergency



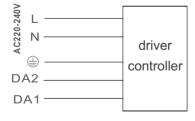
L: input end of emergency power wire L

L: input end of lighting power wire

Remark: 1.According to requirement, connect different L power terminal to realize lighting or emergency function.

2.Emergency power 8W, can work continuously for 3 hours (0.6M does not have emergency function)

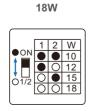
#### DALI

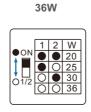


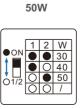
#### Remark:

- 1.DALI signal is connected to DA1 and DA2 ports;
- 2.DALI protocol includes 16 groups of 64-bit addresses;
- 3.DALI minimum dimming depth is 3%\*lout;
- 4.Please tighten the crimping cover with screws after wiring.

#### Tunable power







#### **Packaging Information**

Dimension	Inner Packing Size	Outer Packing Size	Net Weight	Gross Weight	Qty
0.6M	18W: 670*85*85mm	18W: 690*370*290mm	0.96Kg	12.2Kg	12pcs/box
1.2M	36W: 1270*85*85mm	36W: 1300*270*200mm	1.7Kg	11.1Kg	6pcs/box
1.5M	50W: 1570*85*85mm	50W: 1600*270*200mm	2.0Kg	13.1Kg	6pcs/box

### **Installation Requirement**

- Please read the instructions carefully before installation
- Power off before installation:
- Open the lampshade and bottom shell;
- When connecting the emergency function lamp and the induction function lamp, pass the input cable through the waterproof connector on the bottom shell, and then insert it into the quick wiring terminal to ensure reliable contact, and tighten the crimping plate on the bottom shell;
- When wiring the conventional function and DALI dimming function, reserve enough cables, pass the cable through the waterproof connector on the bottom shell, and then connect it to the power AC terminal on the lampshade and ensure reliable contact, and tighten the crimoing plate on the bottom shell;
- Reassemble the lamp again;
- Choose ceiling installation, fix ceiling bracket on the installation surface via self-tapping screws and flat gasket, then snap the lamp body into bracket;
- If you choose suspension installation, please first fix the steel wire on the installation surface, and fix the wirelock on bracket with nut, then snap the lamp body into bracket, finally adjust the length of steel wire.
- CCT tunable lamps: through DIP switch to realize the adjustment between 3 kinds of CCT
- Default warm white before leaving the factory.

### (!) Notice

- Please first read the product specification carefully, make sure the using environment conform to specification, then it can be used;
- Please confirm input voltage, frequency before use;
- The lamp must be installed by professionals;
- If there is any damage to the power wire or shell of the product, it should be taken as defective product and do not use it;
- Dangerous high voltage, non-professionals are not allowed to maintain the product;
- If external soft cable or soft wire of the light is damaged, it should be replaced by manufacturer or service agent or personnel with similar qualification to avoid danger;
- When connect wire of AC, the terminal shouldn't press to external skin, ensure good contact;
- Please do not let water enter the internal, please do not knock against the LEDs' surface;
- Corrosivity in the using environment can't exceed the anti-corrosion grade regulation, if you have special requirement, please first consult with our company.
- Working environment temperature of products with emergency function: 0°C-40°C;
- Side Installation on wall surface is not allowed.
- Outdoor site application is prohibited.



Yijia Industrial Park, Fuqian Road, Guanlan Town, Longhua, Shenzhen, Guangdong, China